

# **GRM – Upload Thesis/Dissertation for Examination Service Request**

# **Student Examination Upload Important Notes**

- All documents are required to be uploaded as part of one service request. Only PDF files can be uploaded.
- Refer to the following <u>Student Help Document</u> as a guideline before submitting your Thesis/Dissertation for Examination.
- If other files are to be uploaded, contact your Faculty Office (Masters Students) or the DDB office (Doctoral Students).
- Thesis/Dissertation and Abstract documents must be named according to a standard convention.
- You must create a new Service Request if the original has been rejected.

Thesis	Upload your Thesis/Dissertation document in a single PDF format.
Abstract-Open	This must be attached to all Examination Service Requests. It can be sent to examiners prior to obtaining a confidentiality agreement (if one is necessary).  All students are required to upload this type of Abstract.
Abstract- Restricted	This must be attached to any Examination Service Request where the abstract contains confidential information. It must not be sent to Examiners until they have entered a confidentiality agreement.

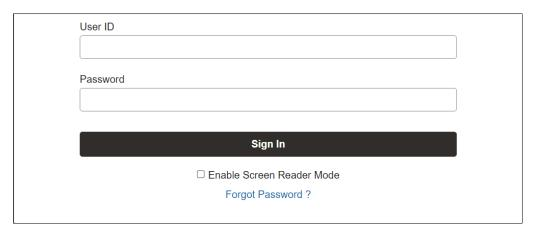
# **File Naming Conventions**

- Thesis (Uppercase 'T')
- Abstract-Open (Uppercase 'A' and Uppercase 'O')
- Abstract-Restricted (Uppercase 'A' and Uppercase 'R')

Do not add any additional wording to the label of the document. E.g. Document 1

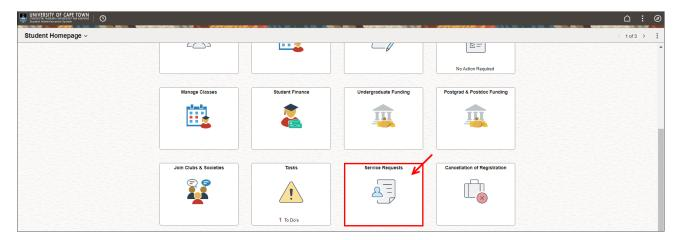
## Uploading your Thesis/Dissertation for Examination

Login to the <u>PeopleSoft Student Administration Self Service</u>:

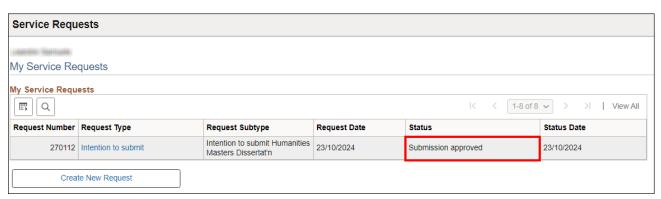


- Enter your user ID/Student number in upper case in the User ID field. E.g., XXXYYY001
- Enter your UCT password into the **Password** field.
- Click the Sign In button





Select the Service Requests tile on the Student Homepage

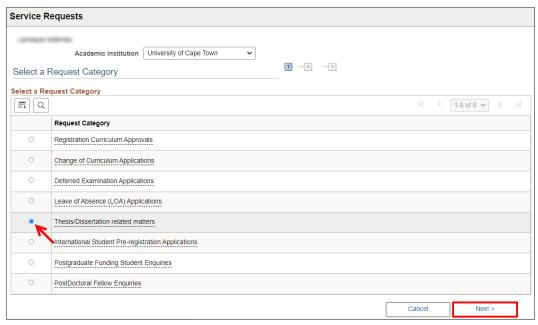


• Ensure that your Intention to Submit has been Accepted.

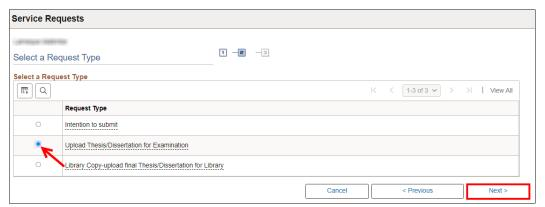


• Click the Create New Request button.

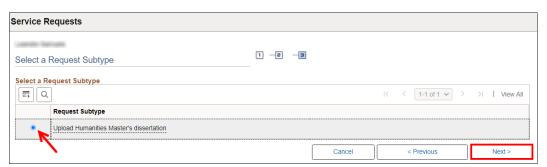




- Select the tick box for Thesis/Dissertation related matters.
- Click the Next button once the tick box has been selected.

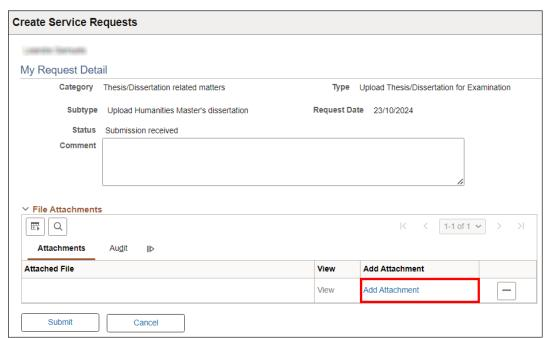


- Select the tick box for Upload Thesis/Dissertation for Examination.
- Click the Next button once the tick box has been selected.

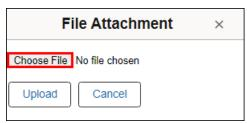


- Select the tick box for Upload ... Dissertation
- Click the Next button once the tick box has been selected.

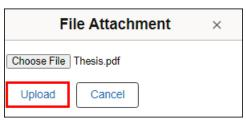




Click the Add Attachment button to upload your Thesis/Dissertation.



• Click the **Choose File** button to locate the file/document.



• Click the **Upload** button once the file/document has been selected.



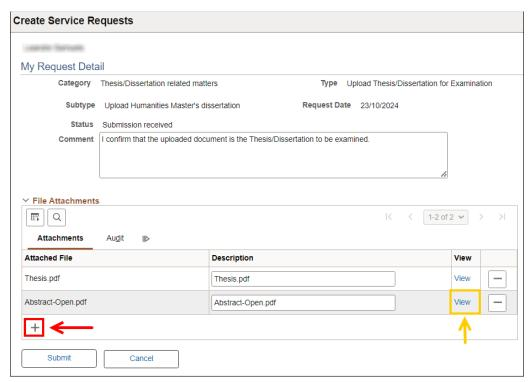
Note Please note that you must upload two pdfs and label exactly as follows:

- Thesis (Capital T)
- Abstract-Open (capital A and capital O) OR Abstract-Restricted (capital A and capital R) if applicable.

Note: Please label your document either **Abstract-Open** or **Abstract-Restricted** and not both together.

Do not add any additional wording to the label of the documents. E.g. Document 1.





- Click on the + button to add any additional documents.
- Click the View button to review your attached document.
- Click on the + button and upload your Abstract-Open / Abstract-Restricted.
- Click on the + button and upload your DDB11 form (if applicable).
- Click on the + button and upload your Citation in Microsoft Word format.
- Click on the + button and upload you Mini Citation in Microsoft Word format.

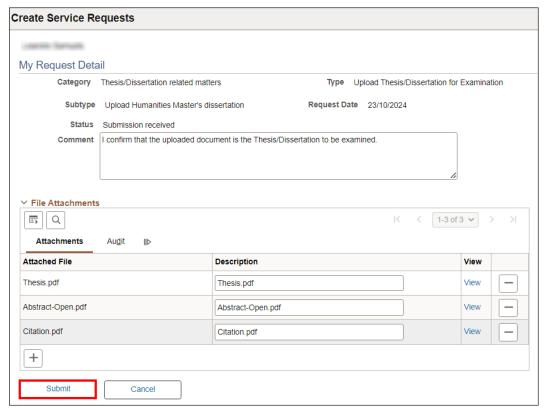
#### **PHD Students:**

Click on the + button and upload a signed Turnitin Plagiarism Declaration.

### **Masters Students:**

- Click on the + button and upload a signed Plagiarism Declaration:
   "This thesis/dissertation has been submitted to the Turnitin module (or equivalent similarity and originality checking software) and I confirm that my supervisor has seen my report and any concerns revealed by such have been resolved with my supervisor."
- Click on the View button to confirm that the correct files/documents will be uploaded.
- Add a comment in the Comment Section confirming that the uploaded documents are the correct versions for examination. (e.g., I confirm that the uploaded document is the Thesis/Dissertation to be examined.").





Click the Submit button.



- The Status column will indicate Received, which means that you have successfully created your Upload Thesis/Dissertation for Examination service request, and a notification has been sent to the relevant Postgraduate Faculty or Doctoral Degrees Board (DDB) staff member.
- Once your Thesis/Dissertation has been processed, you will receive an email notification from your Faculty or the DDB office.